

Hello everyone, Summer is finally here!

As you all prepare to move on to your next adventure in your new class or school, why not check out my transition-themed story time video here: <a href="https://www.kingathelstan.kingston.sch.uk/covid-19-">https://www.kingathelstan.kingston.sch.uk/covid-19-</a> home-learning/story-time/story-time-videos-20-7-20/

If you are looking for something fun to do with your family outdoors over the summer holiday, while we still have to socially distance, why not check out Geocaching? You can download a free app onto a phone which shows you where thousands of secret containers are hidden! When you find one, you sign the log book to prove you were there! I took a couple of pictures of caches we found on Wimbledon Common recently. You have to be a detective as some are very hard to find and others are in very clever containers!

I hope you all have a happy and safe summer break and I can't wait to see you all back in school in September!

Love, Miss Govan. x

Hello King Athelstan families,

It is strange ending the year without the summer fair, sports day or the Year 6 production, however, school feels as busy as ever as we come to the end of term.

Have you all been enjoying the recent story time videos? Remember you can access these via the school website or the King Athelstan YouTube channel over the summer holidays - why not start from the beginning and work your way though? It is a great way to get to know your new teacher too!

I am so looking forward to seeing everyone in September and hearing about what you have been up to during lockdown and over the summer holidays. I have missed you all so much!

Well done Year 6 for being such a kind, caring and studious year group and good luck at secondary school next year! You will be amazing! ©

Love, Mrs Ahearn. x

summer Reading



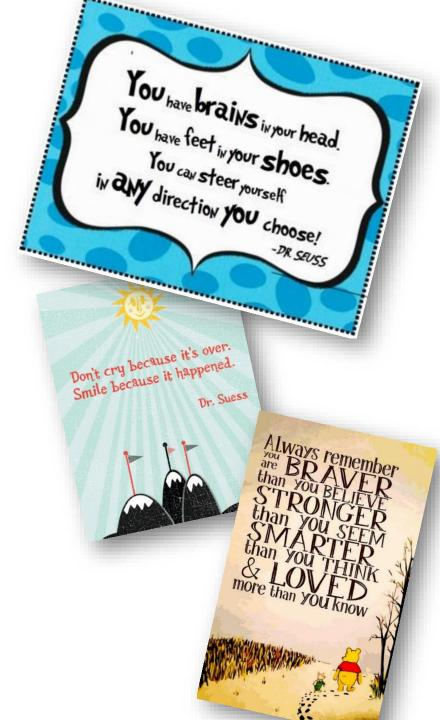
Dear Riley Class,

What a wonderful class you are ! I am really sad to say goodbye, but I also know that it isn't really goodbye because we know that once you are a member of the King Athelstan family you are always welcome back! So hopefully you will find time in the future to drop in (maybe wearing your secondary uniforms!) to see us again  $\odot$ .

I have so many memories of our year together – for some of you that includes when we were in Year 1 together. Amongst my favourites in Year 6 are: seeing you all in the cells at the Magistrates' Courts ©; learning new facts at Junior Citizens in Chessington (scams - never give your details in response to a letter addressed to Dear Sir or Madam!); Ice skating; drama- there is a lot of talent in our class- some of it hidden until you blossomed on stage!; our PE lessons, particularly rugby- wow we have some amazing female players ©; watching football at break and MuGA times – the skills on display were impressive; watching the creation of amazing art – even if it was occasionally at the wrong time!; the gymnastics display; our maths lessons – watching you become fantastic mathematicians......! could go on and on!

However, my best memory is of what a kind-hearted and generous group you are - you have supported each other and ensured that everyone in our class has had a wonderful Year 6 despite all the challenges you have had during lockdown. Have a wonderful summer holiday, keep being kind to your family and friends and come back to see us - my last wish for you is to.........Remember to Read every Day.

From Mrs Ross



Dear Kahlo Class,

I'm putting off saying goodbye because it's making me sad! I'll start my message with my plans for my summer holidays...

As you know, I moved recently so will be doing lots of gardening and DIY. I also have a trip planned to visit my cousin in Herefordshire and will be venturing to the hairdresser...at last! I plan to keep up my lockdown determination of spending more time on things I can do from home so will be getting artistic again and trying lots of new, summery recipes. I also want to go to the coast and see the sea and explore all the local parks and riversides on my bike. It's important to keep busy and active with so much time at home. Hopefully we'll have lots of sunshine! What will you get up to? Try the challenge of attempting something new and KEEP READING! Carolyn wanted to add a quick message: "Wishing you all a happy time at your new schools. It was lovely knowing you all and I'm just sad that I can't come in and say a proper goodbye. Good luck – it's an exciting time ahead... Love from Carolyn."

Like Carolyn, I think it has been lovely knowing you. The photos on these 2 pages remind me of you and your fantastically silly and generous personalities – the crazy clock, our adopted penguin, your wall of creativity... I am sitting in our classroom now. It's very quiet without you but you really





Kahlo Wall of creativity - thanks for your generous contributions!



'Our' penguin, Zizzi - still not sure how he ended up with us maybe he just chose the BEST

made this room belong to us. It is full of art work and messages you have given me (not to mention the mess you've left behind!) But it's also full of happy memories and excellent learning. You have all been such a pleasure to teach and every single one of you overcame challenges this year and made progress. I think the most progress was made in your growing maturity through a tough time - you have adapted well, shown patience and supported each other; a real Kahlo Team! King Athelstan Primary School was lucky to have you as role models at this time. Right, now the difficult bit! The Big Goodbye! I have absolutely loved teaching you; when I'm feeling a bit miserable and really don't want to go to work, I only have to see your smiles and hear your interesting thoughts to make me feel better. I'm sad to see you go and that we didn't get the whole of Year 6 together but I'm so excited for your futures as they look bright, interesting and fun - you all have so much potential so seize every opportunity that comes your way. As we have learnt, we don't know what's around the corner, so make the most of everything. Stay as you are; ambitious, hard-working, lively, funny, intelligent, silly, respectful, thoughtful and, above all, KIND! I hope to see you and hear your news soon. Come and visit us occasionally. Thank you for being a great class to teach and making my job the best in the world. I know you'll miss my great puns and jokes;) I enjoyed every moment and will miss you all, lots of love and best wishes, From Miss Meggitt XXX





Our creepy, crazy clock
- what time will it say
today? Will it spin all
by itself randomly??
Who will notice
first??!!



## Dear Year 6,

I can't believe how quickly this year has gone and how much you've all achieved. You have been such a wonderful classes and what I've loved about you all is how much of a family you've become. This year has been a challenging one, not just academically, but how drastically our everyday lives have changed. Nonetheless you have shown just how well you can adapt and how mature you are. Have an absolutely fantastic summer and I hope you're all very excited for your new chapter at secondary school. Remember: you are braver than you believe, stronger than you seem and smarter than you think! There's only one you and that's all you need to take you forward. We will miss you very much at King Athelstan!

Love Miss Gregory XXX

Dear Year 6,

I am really going to miss both classes and being with you all. This has been one of my best years at KA and it has been because this class has made it <u>amazing</u> with all of your lovely personalities.

I have really enjoyed all the time we have spent together and I wish you all the best in

secondary school and the future!

Take care and look after yourselves ©

Love,


Míss Naík



# Did you get it right?

It was a close-up of a cork!





This week's close-up! 
The answer this week is at the end of the slides!

Have a go at guessing what this is a close-up photograph of ... remember to give reasons for your answer.

# Thinking prompts:

Man-made or natural? Edible or not?

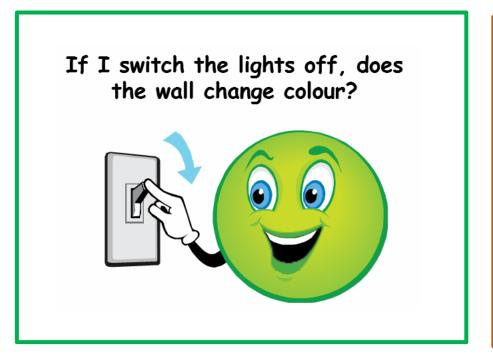
Dead or alive? Does the colour give a clue?


Animate or inanimate? Every day item or

unusual?

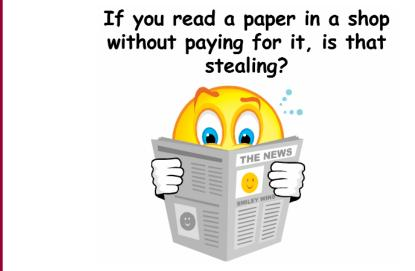


Try these 'Thunks' out on people at home - remember there are no wrong answers but make sure you give reasons for yours and discuss the different opinions and ways of looking at them.









If we moved the entire school, with everything and everyone in it, to Africa, would it still be the same school?

Year 6 ...get ready for summer! Enjoy your holidays and good luck at secondary school.

Remember - you are always part of the King Athelstan family ©



### Hi super Year 6

I love getting out into the open air during the summer holidays. It fills me with energy and makes me feel happy. Why don't you get out and about. Here are some of my favourite places to go: Hampton Court Park Bushy Park Richmond Park Ham House

https:/www.nationaltrust.org .uk/ham-house-and-garden Happy holidays love Mrs Whooley x

### Hi super Year 6

I like to walk by the river at Kingston.
Canbury Gardens is one of my favourite places to go - why don't you take a visit during your summer holidays.

Happy holidays love Mrs O' Connor x





Try this Blue Peter challenge this summer:

Blue Peter's 6 Badges of Summer

6 Blue Peter Badges you can earn right now!


https://www.bbc.co.uk/cbbc/joinin/six-badgesof-summer

Happy holidays love Mrs Ramkissoon x

### Hi super Year 6

I love to read in the summer holidays. I find a cool place in the garden and relax...my favourite book is 'Old Possum's Book of Practical Cats' Why don't you find a book to enjoy.

Happy holidays love Treacle (Mrs Ramkissoon's cat)



Useful resources over the summer holidays:

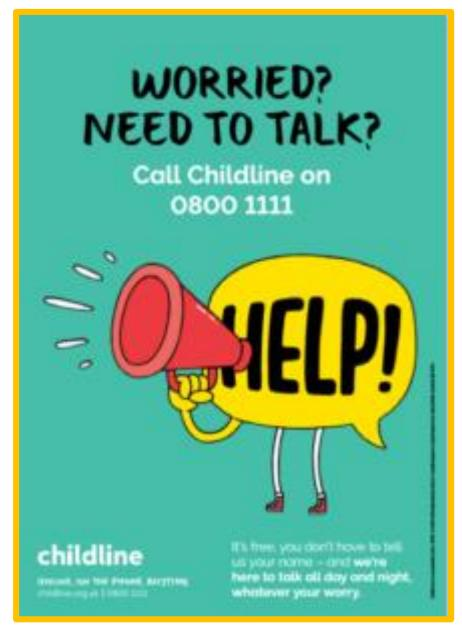
https://swlondonccg.nhs.uk/your-health/mental-health/covid19-resource-hub/

https://www.kingathelstan.kingston.sch.uk/covid-19-updates/emotionalhealth-service-resource-pack-for-parentscarers/

### Hi super Year 6

I like doing yoga with my friends - why don't you try creating an exercise routine. Happy holidays, love Albus x

# Wellbeing Activity



Dear King Athelstan children,

Over the summer holidays it is important that you keep yourself safe.

If you are worried about something and feel you can not discuss it with your family or another adult you know, please remember that you can phone

Childline: 0800 1111

It is a free call and you don't have to give your name, if you don't want to.

Childline will listen to you and help you.

Stay safe and well this summer.

# Moving from Primary to Secondary School

This is such an exciting time! Next academic year, you're going to make new friends, learn new subjects and have loads of opportunities to try new clubs and activities! However, it can also be very daunting and **EVERYONE** has some worries about the change. Last year, we (year 6 teachers) wrote down some of the common worries that children in year 6 had when thinking about Secondary school. Here are some of them:


- "I'm going to miss my best friends as they are going to a different school."
- "What if the lessons get much harder?"
- "My new school is so big what if I get lost?"
- "Will the older children be nice to me?

Do you share any of these thoughts? What other ones can you add? I bet someone else is thinking of the same thing!

Last year, we had children in year 7 come to chat to year 6 and that really helped because they answered questions and reassured them. We will try to do something similar this year. In the meantime, we've

included some links to go on <u>with your parents</u> to start talking about this very Important and exciting time in your lives. Enjoy some of the video clips and maybe have a go at some of the activities to get you organised and ready for September!

- <a href="https://www.bbc.co.uk/teach/teacher-resources-for-students-transitioning-to-secondary-school/zb68y9q">https://www.bbc.co.uk/teach/teacher-resources-for-students-transitioning-to-secondary-school/zb68y9q</a>
- https://youngminds.org.uk/resources/school-resources/?f2=10143#listing
- <a href="https://www.mentalhealth.org.uk/sites/default/files/moving-on-top-tips-for-pupils.pdf">https://www.mentalhealth.org.uk/sites/default/files/moving-on-top-tips-for-pupils.pdf</a>



# Computing and Topic Activity

Over the summer holidays, think about going on all the websites we have explored this term - have fun making avatars and games on code.org; try making a powerpoint or graphic poster about a subject you are passionate about; use the learning activities on J2e; challenge the logical side of your brain with problems on Bebras; visit BBC class lessons and go to the computing lessons for a wide range of fun activities; or become a coding wizard on Scratch. There's loads to explore! Remember to keep using Times Tables Rockstars so that you can wow your secondary school teachers with the speed of your answers - and be ready for the challenges of new maths topics.





















# Physical Activity XXXX

## Cricket - Skill Development

- This week you are learning a range of skills. There are notes on how to achieve each skill.
- -throwing side on stance, point at the target, release from high.
- -catching watch the ball, hands together.
- -striking the ball head still, watch the ball, appropriate foot movement.
- -over-arm bowling head still, focusing on the target, bowling arm straight.

### Challenge

- Work on each of these skills with a partner.
- Give each other feedback, make sure it is constructive and positive.

# Basketball - Dribbling

- This week you are focussing on dribbling the ball.
- You can use any type of ball that bounces.

## Key Points: -

- You need to dribble the ball with both hands.
- Use fingertips to help change direction.
- Use both hands.
- No travelling (a maximum of two steps between each bounce of the ball).

# Challenge

 Dribble past an opponent (sibling or parent/carer).

## Challenge 2

Increase distance between you and your opponent.

Hi guys, I
hope my
slides are
helping you
stay active!
Hopefully
see you all
soon!
Mr
McLaughlin







There are over 100 <u>Story Time</u> videos on the school YouTube channel.

Please go to the school website:

https://www.kingathelstan.kingston.sch.uk/covid-19-home-learning/story-time/

or search King Athelstan on YouTube to view them!

https://www.youtube.com/channel/UCEuHtSqtBWlaAnsKKUvh3AA/videos







Year 1 Story Time 13.7.20



Year 2 Story Time 13.7.20



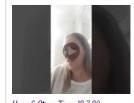
Year 3 Story Time 13.7.20



Year 4 Story Time 13.7.20



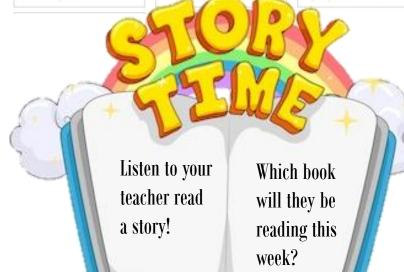
Year 5 Story Time 13.7.20



Year 6 Story Time 13.7.20



Mystery Reader 20 13.7.20



# Audio Books For Free




Year 6: Over the summer holidays, don't forget to relax with a good book! Even more relaxing, listen to someone else read to you and imagine you are in the world of the story. Don't forget to go on <a href="https://stories.audible.com/start-listen">https://stories.audible.com/start-listen</a> and choose stories, poems and factual books that interest you. Now that we can visit libraries, why not put your face mask on and get down to a local one to borrow recommended books. Have a look at the following webpages for recommendations for children of your age:

https://www.booktrust.org.uk/booklists/1/100-best-books-9-11/

https://www.lovereading4kids.co.uk/genre/12/11-plus-readers.html

https://www.penguin.co.uk/articles/children/2019/apr/must-read-books-for-9-12-year-olds.html







Make sure you are making yourselves comfy and making the most of listening to different stories. Try to discuss the themes with a friend or someone at home.

https://www.youtube.co m/channel/UCsoXWQ3Y QZlfUs54KLLnZNA Remember to keep using the links at the bottom of page to explore new texts and enjoy listening to books being read aloud

(You many need to open in Google Chrome.)



https://summerreadingchallenge.org.uk/

### **Don't forget to check out this year's Summer Reading Challenge.**

The Summer Reading Challenge, presented by The Reading Agency, is delivered in partnership with public libraries and funded by Arts Council England. The Challenge encourages children aged 4 to 11 to enjoy the benefits of reading for pleasure over the summer holidays, providing lots of fun as well as preventing the summer reading 'dip'.

Each year the Challenge motivates over 700,000 children to keep reading to build their skills and confidence.

This year, the Summer Reading Challenge's Silly Squad will celebrate funny books, happiness and laughter. Children taking part in the Challenge will join the Silly Squad, an adventurous team of animals who love to have a laugh and get stuck into all sorts of funny books!

With the disruption caused by Covid-19 and the impact of social distancing on schools and public libraries, the 2020 Challenge will launch in a new digital format designed to keep children engaged and interested in reading. The Challenge will run from 5 June to mid-September.

The Summer Reading Challenge website is free to access and features games, quizzes and downloadable activities that incentivise and encourage children to take part in reading related activities. Although public library buildings are closed, libraries will continue to deliver the Challenge through virtual services and e-lending platforms.

Visit your local library website to find out how you can access eBooks, audiobooks, comics and magazines for free that you can use to complete the Challenge at home.

If you can't access the library challenge, why not have a go at this one...



## Summer Reading challenge!

Just tick off each task when you complete it. Good Luck!

Read in an	Read outside.	Read a book with		
unusual place.		an animal in it.		
Read to someone	Read a nonfiction	Read to someone		
older than you.	book or text	younger than you.		
	(newspaper,			
	cereal box, magazine).			
Read in bed.	Read to your	Read a website.		
	favourite toy.			
Read a poem.	Read in a silly	Read on a journey		
	voice.	(in the car, on a		
		bus, on a train).		
Read a story over	Read a book with	Read upside-		
Zoom!	pictures in it.	down.		

Our weekly reading comprehension questions might inspire you to look up the books they're based on - perhaps you can find some of them online?

# Reading Activity



## 'Flour Babies' by Anne Fine

As part of a Child Development project, each boy in Class 4C is given a 'flour baby', a sack of flour which must be looked after for three weeks, ensuring it does not get lost or dirty. Simon becomes unusually attached to his flour baby - and soon begins to appreciate some of the sacrifices his mother has made for him as a single parent.

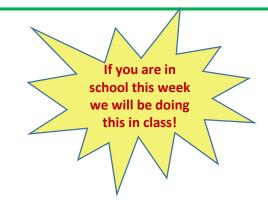
This funny story from former Children's Laureate Anne Fine is an established favourite of classrooms and homes everywhere. Thought-provoking and unusual, it cleverly balances episodes of laugh-out-loud humour with some very touching moments.


- 1. What genre do you think this book belongs to?
- 2. Why are pupils given a 'flour baby'?
- 3. For how long will each boy have his 'flour baby'?
- 4. What insight does this project give to Simon?
- 5. Rewrite the review at the bottom with new words but so that the same sentiment is conveyed.

## Thinking point:

Is this a book you would pick up in a library and bookshop? Why/ why not?

If you read the blurb, would you want to borrow or buy this book to read?





# 'Flour Babies' by Anne Fine - extract from Chapter 7

'I don't know why I did it,' Robin snapped. 'I just lost my temper, didn't I? I just got sick of the stupid thing staring at me day after day.' Wayne Driscoll was the first to testify.


'Robin's right. I'm sick of mine, too. I'm sick of carrying it about everywhere I go, and trying to keep it dry and clean. I'm sick of the way it gets dirtier and dirtier without me even *looking* at it.

...but George was already pushing him aside in his eagerness to expand on his complaints himself. 'That's right. I'm sick of walking home. I'm sick of handing over all my money to Sajid, just to have a few measly hours off looking after this stupid thing every day.'

Before Simon could argue, Gwyn Phillips had chimed in. 'Me, too! I'm fed up with mine... I'm fed up with having to make sure it's never left alone in the same room as our cat. I'm ready to boot mine in the canal along with everyone else's'

# Answer these questions

- 1.) 'Wayne Driscoll was the first to testify.' What does this sentence mean?
- 2.) What are the boys complaining about? Why? List all the reasons.
- 3.) Why does George have to hand his money over to Sajid?
- 4.) What drastic action does Gwyn Phillips threaten to do in response to the class project?
- 6.) If you took part in a project like this, do you think you would enjoy it? Why/why not? What are the positives about this kind of project for school children do you think?



# Grammar focus:

- 1.) What word tells us that Robin is angry?
- 2.) Find and copy a word that means the same as 'enlarge.'
- 3.) Using this extract, make a list of adjectives in one column, a list of adverbs in another and a list of nouns in another

# Summer holiday writing hooks!





Have fun with your writing! Visit <a href="https://www.pobble365.com/">https://www.pobble365.com/</a> for more suggestions and ideas.

On the following slides are a range of writing prompts - choose one to do, a few, or all of them in our last week of school and over the holidays!

Some are short pieces - one paragraph will do. Some are longer...and some could be developed into a whole novel! Challenge yourselves to write exciting, descriptive, interesting and/or fact-filled pieces that will immerse your reader in a new world!

"The box. The door.

The crumbling brick.
It begged me to enter."
Finish the story.




One day, you find this door at the corner of

your room. What do you do? Who uses that

door? Where does the door take you?

Write a story about this picture and give your story a name.



YOU JUST DISCOVERED A NEW PLANET.
TELL THE STORY.

If you had one superpower, what would it be? Explain why you have chosen that superpower, what you would do with it, and how it would change your life.





# edit

# Writing activity page 2





Is everything spelled right?
Did you use punctuation?

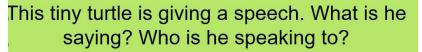
Should you add or take out parts?

Are your words seperated by spaces?

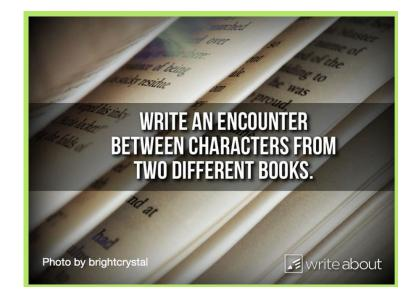
Do you have capital letters at the begining of your sentences?













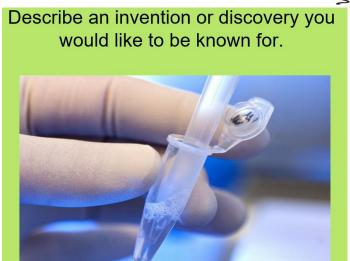


# Writing activity page 3



Tell the story of the little girl and the red balloon.





Write as many questions as you can starting with 'What if...' Choose one of them and write about it. What





Charles Darwin was an English naturalist, biologist and geologist. He is most famous for his contributions to the scientific theory of evolution. He was born on 12 February 1809 in Shrewsbury, Shropshire. His theory of evolution by natural selection was very shocking during the time he lived Victorian era). Despite this, he published his book 'On the Origin of Species' in 1859.

Maths Activity Code Cracker!

Solve each guestion below. Then use the key to find the answer to the joke. Letters can be used more than once.

Darwin went on a voyage of scientific discovery around the world on the HMS Beagle.

**8.** How can you write b x b

differently?

**6.** If 5 + 2y = 19, then y = ?

gh - j = ?

**7.** If g=2, h=5 and j=4, then

**9.** If 
$$3x - 5 = 13$$
, then  $x = ?$ 

Α	В	C	D	E	F	G	Н	_	٦	K	L	M
2+d=8	y³+6	21	2b	6	x-7=6	17	7	3y+6	3	9	12-x=20	x+4=5
N	0	Р	Q	R	S	T	U	V	W	X	Y	Z
5	x+5=4	x-6=7	10	11	4	19	3c=9	a <sup>2</sup> +b <sup>2</sup>	b <sup>2</sup>	2a+2b	x-12=20	8

# What do scientists use to freshen their breath?



1.	If a=7, b=5, then a + a + b = ?	19	Т
2.	If $x + 5 = 12$ , then $x = ?$	7	Н
3.	If 4y + 2 = 26, then y = ?	6	E
4.	I think of a number, subtract 12, and get 20. Write this as an equation.	x - 12 = 20	Y
<b>5.</b>	If c=3, d=7, then cd = ?	21	C
6.	If 5 + 2y = 19, then y = ?	7	Н
7.	If g=2, h=5 and j=4, then gh – j = ?	6	E
8.	How can you write b x b differently?	$b^2$	W
9.	If $3x - 5 = 13$ , then $x = ?$	6	E
10.	How can you write a + b + a + b differently?	2a + 2b	X
11.	I eat 6 sweets and there are 7 left in the packet. Write this as an equation.	x - 6 = 7	P
12.	If $p=12$ , then $p \div 2 = ?$	6	E
13.	If $a=15$ , then $a \div 3 + 6 = ?$	11	R
14.	I think of a number (y), multiply it by 3 and add 6. Write this as an	3y + 6	1
15.	5 is 4 more than x. Write this as an equation.	x + 4 = 5	M
16.	How can you write y + y + y + 6 differently?	3y + 6	ï
17.	If $d = 10$ , then $2d \div 4 = ?$	5	N
18.	If 2b = 38, then b = ?	19	T
19.	If 5t + 3 = 23, then t = ?	4	S

Maths Answers Code Cracker,

# What do scientists use to freshen their breath?

# They chew experi-mints.



# Daily Maths Video Lesson and Activity sheet Try one every day!

Watch these videos and pause them to answer the questions on the activity sheets. There is an answer sheet for you to check your work-don't look until you have had a go!

There are 4 lessons on 3D nets, circles, pie charts and the mean. Try one every day.

The videos are available on:

https://whiterosemaths.com/homelearning/year-6/

Summer Term - Week 12 (w/c 13th July)


The worksheets are now available on the KAPS website:

http://www.kingathelstan.kingston.sch.uk/covid-19-maths/

# Mental calculations and estimation

Watch this video and answer the questions:

https://vimeo.com/434746112



# Maths Activity

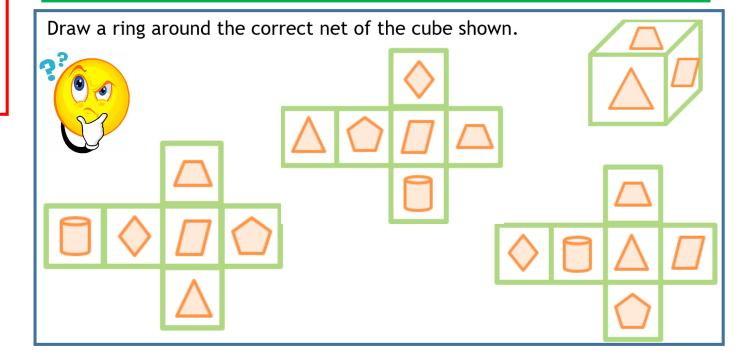


Algebra -Statistics - The mean , mode and median Look at the examples and answer the questions on the following slide. If you are anxious, try questions 1-6. If you're feeling confident, try questions 1-10. If you're raring to go, try the challenge too!

Tip: Watch this video on the mean, mode and median

https://mathantics.com/lesson/mean-medianand-mode



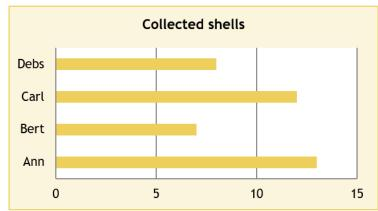


## Questions on statistics

- 1. Find the mean of the following sets of numbers: eq
  - a. 4, 6, 3, 7
  - b. 3, 8, 8, 4, 7
- c. 1, 0, 9, 6, 4, 10
- 2. The midday temperatures were recorded in the table for the last six months of 2018. Find the mean temperature.

July	August	September	October	November	December
18°C	20°C	17°C	15°C	14°C	12°C

- 3. The mean of two numbers is 8. If one of the numbers is 5, what is the other number?
- 4. The mean of two numbers is 3. What could the two numbers be?: Give three possible pairs of answers.
- 5. Four friends are collecting shells on a beach. Find the mean number of shells collected.



6. The mean of three numbers is 7. If two of the numbers are both 4, what is the third number?

The mean of three numbers is 4. If one of the numbers is 5, what could the other two numbers be?

### Answer

The **total** of the three numbers =  $3 \times 10^{-1}$ 

4 = 12

Now 12 - 5 = 7. So the other two numbers must add up to 7.

These could be: 6 and 1, 5 and 2, 4 and 3.

7. During a game of basketball, Mike scored 14, 9 and 11 points in the first three quarters. How many points does he need to score in the fourth

Answer

quarter in order to score a mean of 12 points per quarter for the whole game?

8. Find the missing number 4, ?, 7, 3, when the mean is 6.

Xample: A gymnast has averaged 5.3 in her first four

her next event to increase her mean to 5.4?

**Total** of the first four scores =  $4 \times 5.3 = 21.2$ 

For a mean of 5.4, her total =  $5 \times 5.4 = 27.0$ 

Her fifth score must be: 27.0 - 21.2 = 5.8

events. What score does she need to achieve in

- 9. The mean of five numbers is 11. The mean of two of the numbers is 14. What is the mean of the three numbers?
- 10. The mean of seven numbers is 3. The mean of another five numbers

is 15. What is the mean of all twelve numbers put together?

Challenge Question
The line graph shows the ages of toddlers who attended a photo shoot.

Calculate their mean

age in years.



# Questions on statistics

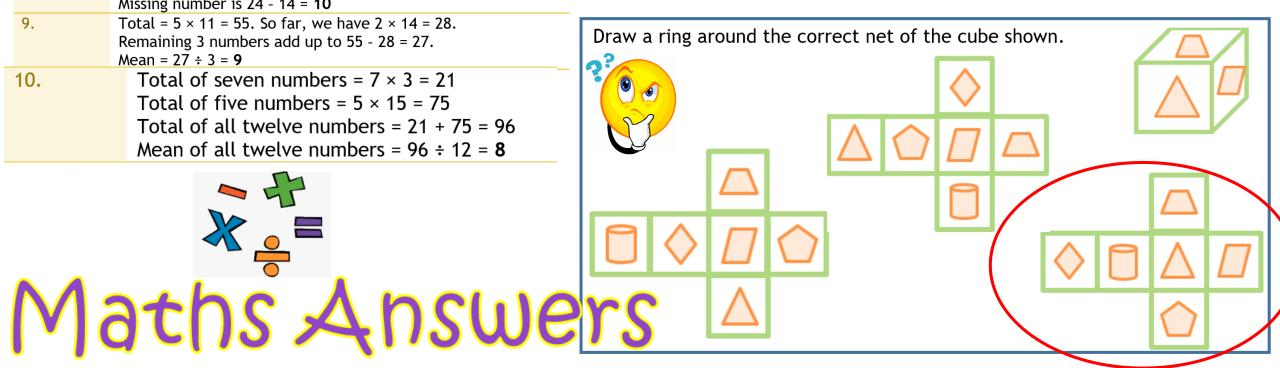
Mean = $(4 + 6 + 3 + 7) \div 4 = 20 \div 4 = 5$
Mean = $(3 + 8 + 8 + 4 + 7) \div 5 = 30 \div 5 = 6$
Mean = $(1 + 0 + 9 + 6 + 4 + 10) \div 6 = 30 \div 6 = 5$
Mean = $(18 + 20 + 17 + 15 + 14 + 12) \div 6 = 96 \div 6 = 16$
Total = 2 × 8 =16 Other number = 16 - 5 = <b>11</b>
Total = $2 \times 3 = 6$ . So, both numbers have to add up to $6$ . 1 and $5$ ; 2 and $4$ ; 3 and $3$ ; 0 and $6$
Total = 3 × 7 = 21. So far 4 + 4 = 8. Third number = 21 - 8 = <b>13</b>
Total = $4 \times 12 = 48$ . So far, we have $14 + 9 + 11 = 34$ . Mike needs to score $48 - 34 = 14$ points in the fourth quarter.
Total = $4 \times 6$ = 24. So far, we have $4 + 7 + 3 = 14$ . Missing number is $24 - 14 = 10$
Total = $5 \times 11 = 55$ . So far, we have $2 \times 14 = 28$ . Remaining 3 numbers add up to $55 - 28 = 27$ . Mean = $27 \div 3 = 9$
Total of seven numbers = $7 \times 3 = 21$ Total of five numbers = $5 \times 15 = 75$ Total of all twelve numbers = $21 + 75 = 96$ Mean of all twelve numbers = $96 \div 12 = 8$

# Challenge Question

Putting the results into a table.

Age in years	No. of children	Total
1	4	1 × 4 = 4
2	8	2 × 8 = 16
3	5	3 × 5 = 15
4	12	4 × 12 = 48
5	9	5 × 9 = 45
6	12	6 × 12 = 72
	50	200

Mean = 
$$200 \div 50 = 4$$



## A little extra, inspired by Scarlett...

For next week's Zoom session, try learning some British Sign Language. Start with some simple greetings and phrases, such as "My name is...."

Then try to learn to say the whole alphabet with your fingers!

Go to: <a href="https://www.british-sign.co.uk/">https://www.british-sign.co.uk/</a> for tutorials - at the moment, you can sign up for free if you

wish to!

# There are lots of other good resources online as well:

https://www.bing.com/videos/search?q=how+to+introduce+yourself+in+british+sign+language&docid=60800980813
6504885&mid=23E7B8C391358FC30D4823E7B8C391358FC30D48&view=detail&FORM=VIRE
https://www.youtube.com/watch?v=gMNHvXSW4iE for basic, useful signs.
Notice how clear his movements and gestures are and how his facial

expressions match what he is saying.





This one time enrolment-fee gives you free access to all of the online signing course material for 1 year so that you can come back at anytime to refresh

Learning BSL with us costs just £25 whatever price you feel you are able to

afford during this difficult time.

https://www.bing.com/videos/search?q=british+sign+language+alphabet&&view=detail&mid=31A926C8BE30C433983031A926C8BE30C4339830&&FORM=VRDGAR&ru=%2Fvideos%2Fsearch%3Fq%3Dbritish%2Bsign%2Blanguage%2Balphabet%26FORM%3DHDRSC3

This will help you with the alphabet.

your skills.

And this one will help learn it from the signer's (your) point of view: <a href="https://www.youtube.com/watch?v=mkTeqA4kwUQ">https://www.youtube.com/watch?v=mkTeqA4kwUQ</a>

These skills are especially useful when we are using Zoom. Did you know that up to about 90% of communication is non-verbal? We rely on gesture and expression a lot more than we think!



# Physical Activity XXXX

## Cricket - Skill Development

- This week you are learning a range of skills. There are notes on how to achieve each skill.
- -throwing side on stance, point at the target, release from high.
- -catching watch the ball, hands together.
- -striking the ball head still, watch the ball, appropriate foot movement.
- -over-arm bowling head still, focusing on the target, bowling arm straight.

### Challenge

- Work on each of these skills with a partner.
- Give each other feedback, make sure it is constructive and positive.

# Basketball - Dribbling

- This week you are focussing on dribbling the ball.
- You can use any type of ball that bounces.

## Key Points: -

- You need to dribble the ball with both hands.
- Use fingertips to help change direction.
- Use both hands.
- No travelling (a maximum of two steps between each bounce of the ball).

# Challenge

 Dribble past an opponent (sibling or parent/carer).

## Challenge 2

Increase distance between you and your opponent.

Hi guys, I
hope my
slides are
helping you
stay active!
Hopefully
see you all
soon!
Mr
McLaughlin



# Make a masking tape master piece.

- Make a pattern with masking tape on a piece of paper or card
  Paint or colour around the masking tape
- Wait for your picture to dry and then peel away the masking tape.











# Music Activity



# It's quiz time!

This week have a go at a music quiz.

Can you guess the children's film these songs are from?

You could work together as a team at home or compete with your friends on Zoom!

https://www.youtube.com/watch?v=jGqrn Fz44

rttps.// www.youtube.com/ water: v=jaqiri 1244

Or try one of these – they are all Disney movies.



https://www.youtube.com/watch?v=9QeK2fDO fA

https://www.youtube.com/watch?v=2ChrRWq7fmQ

If Disney is not your thing, you could make up your own quiz at home.

Take it in turns to try humming a tune for your family to guess — this is actually really tricky but lots of fun!

# Extra Home Learning KS2

Here are some extra websites and resources you can access if you would like your child to be doing more at home.

https://www.kingathelstan.king ston.sch.uk/covid-19-maths/



# Recommended Work Books







https://www.twinkl.co .uk/resources/covid19 -school-closures



The Oak National Academy has Virtual lessons to follow!

https://classroom.thenational.academy/year-groups/



Log on to Busy things for fun learning activities. Use your j2e login.



https://www.busythings.co.uk/play/

# Did you get it right?

It was a close-up of the surface of a tongue! Pretty gross-looking! But we thought we'd leave you with that as our last close up guess because you all seem to quite like gruesome things!





